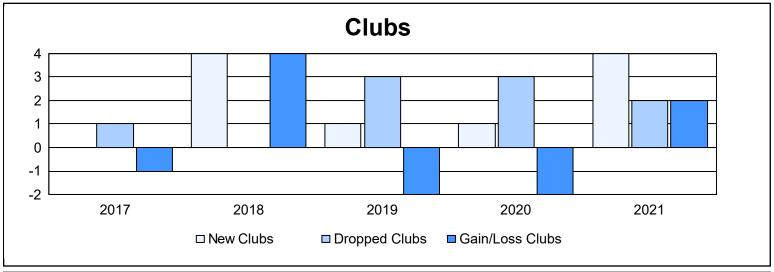
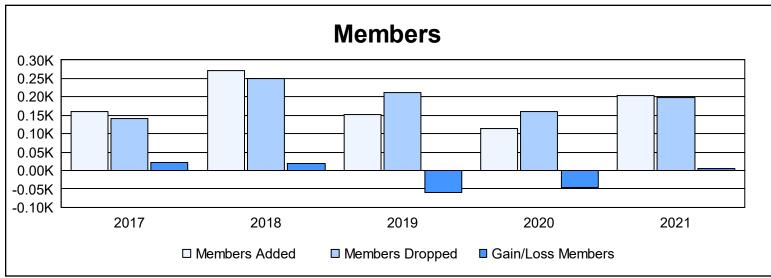
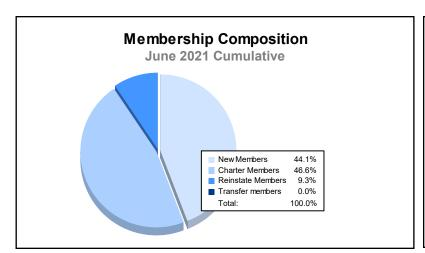
District 14 G

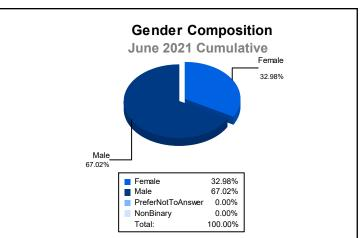
As of June 2021 Cumulative

| Year | New Clubs | Dropped Clubs | Gain/ Loss Clubs | New Members | Charter Members | Reinstate Members | Transfer Members | Total Member Added | Total Members Dropped | Gain/ Loss Members |
|-----------|--------------|------------------|------------------------|----------------|--------------------|----------------------|---------------------|--------------------------|-----------------------------|--------------------------|
| 2016-2017 | 0 | 1 | -1 | 149 | 0 | 8 | 4 | 161 | 140 | 21 |
| 2017-2018 | 4 | 0 | 4 | 154 | 105 | 5 | 7 | 271 | 251 | 20 |
| 2018-2019 | 1 | 3 | -2 | 112 | 24 | 7 | 10 | 153 | 212 | -59 |
| 2019-2020 | 1 | 3 | -2 | 92 | 17 | 2 | 2 | 113 | 160 | -47 |
| 2020-2021 | 4 | 2 | 2 | 90 | 95 | 19 | 0 | 204 | 198 | 6 |
| Average | 2 | 2 | 0 | 119 | 48 | 8 | 5 | 180 | 192 | -12 |









MBR0065 Page 2 of 2 10/7/2021 5:21:26AM